

## Alfa Laval CBP540

### Brazed plate heat exchanger

#### Introduction

Alfa Laval CB brazed plate heat exchangers provide efficient heat transfer with a small footprint.

#### Applications

- HVAC heating and cooling
- Refrigeration
- Industrial heating and cooling

#### **Benefits**

- Compact
- Easy to install
- Self-cleaning
- Low level of service and maintenance is required
- All units are pressure and leak tested
- Gasket free

#### Branded Features

	FlexFlow™	Superior thermal performance
	IceSafe	Controlled, non-destructive freezing
<u>+++</u>	PressureSecure	Unparalleled strength for demanding duties
Z	REFuture	A future-proof investment for tomorrow's refrigerants
	ValuePlus	Total support – with value-adding options to fit your needs

#### Design

The brazing material seals and holds the plates together at the contact points ensuring optimal heat transfer efficiency and pressure resistance. Using advanced design technologies and extensive verification guarantees the highest performance and longest possible service life.

Different pressure ratings are available for different needs.

The P design is particularly suited for  $CO_2$  applications.

Asymmetric channels provide optimal efficiency in the most compact design. This results in low refrigerant charge or lower pressure drop on the water or brine side, reducing the  $CO_2$  footprint.



Based on standard components and a modular concept, including symmetric and asymmetric channels, each unit is custom-built to meet the specific requirements of each individual installation.

#### **Examples of connections**





External thread Internal thread

Soldering

#### **Technical data**

Standard materials	
Cover plates	Stainless steel
Connections	Stainless steel
Plates	Stainless steel
Brazing filler	Copper

#### Dimensions and weight

#### Dimensions and weight <sup>1</sup>

16 + (2.64 * n)
0.63 + (0.10 * n)
16.6 + (0.99 * n)
36.60 + (2.18 * n)

<sup>1</sup> n = number of plates

<sup>2</sup> Excluding connections

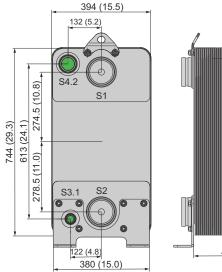
#### Standard data

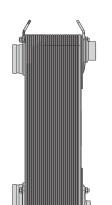
Volume per channel, litres (gal)	S1–S2: 0.73 (0.1928)
volume per channel, intes (gal)	S3–S4: 0.56 (0.02481)
Max. particle size, mm (inch)	1 (0.039)
Max. flowrate <sup>1</sup> m <sup>3</sup> /h (gpm)	280 (1232.8)
Flow direction	Parallel
Min. number of plates	10
Max. number of plates	330

<sup>1</sup> Water at 7 m/s (23.0 ft/s) (connection velocity)

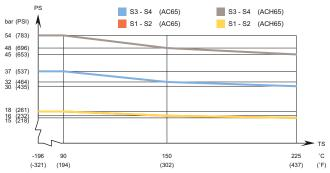
#### **Dimensional drawing**

Measurements in mm (inches)

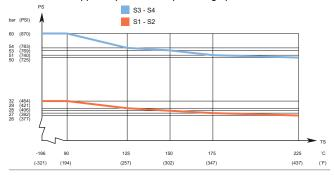




#### Design pressure and temperature



#### CBP540 – PED approval pressure/temperature graph



Designed for full vacuum.

Alfa Laval plate heat exchangers are available with a wide range of pressure vessel approvals. Please contact your Alfa Laval representative for more information.

**NOTE:** Values above are to be used as an indication. For exact values, please use the drawing generated by the Alfa Laval configurator or contact your local Alfa Laval representative.

This document and its contents are subject to copyrights and other intellectual property rights owned by Alfa Laval Corporate AB. No part of this document may be copied, re-produced or transmitted in any form or by any means, or for any purpose, without Alfa Laval Corporate AB's prior express written permission. Information and services provided in this document are made as a benefit and service to the user, and no representations or warranties are made about the accuracy or suitability of this information and these services for any purpose. All rights are reserved.

200003940-2-EN-GB



# QDIL I COPAC

inf⊚ ►/CESEHSA.com.mx

