

# Alfa Laval AC500DQ / ACH500DQ

## Brazed plate heat exchanger for air conditioning and refrigeration

## Introduction

Alfa Laval AC brazed plate heat exchangers provide efficient heat transfer with a small footprint. They are specifically designed to work in air conditioning and refrigeration applications as evaporators and condensers in chillers and heat pumps.

## **Applications**

- Evaporator
- Condenser

### **Benefits**

- Compact
- Easy to install
- Self-cleaning
- Low level of service and maintenance is required
- All units are pressure and leak tested
- Gasket free

## Design

The brazing material seals and holds the plates together at the contact points ensuring optimal heat transfer efficiency and pressure resistance. Using advanced design technologies and extensive verification guarantees the highest performance and longest possible service life.

Different pressure ratings are available for different needs.

The True dual-circuit design provides a higher freezing resistance compared to back-to-back solutions.

The integrated distribution system ensures an even distribution of the refrigerant throughout the plate package.

Based on standard components and a modular concept, each unit is custom-built to meet the specific requirements of each individual installation.

Suitable with most HFC, HFO and natural refrigerants.



## **Examples of connections**









External thread

Internal thread

Soldering

Welding



Grooved connection

### **Technical Data**

Standard materials	
Cover plates	Stainless steel
Connections	Stainless steel
Plates	Stainless steel
Brazing filler	Copper

Dimensions and weight <sup>1</sup>		
A measure (mm)	12 + (2.61 * n)	
A measure (inches)	0.47 + (0.10 * n)	
Weight (kg) <sup>2</sup>	13 + (0.84 * n)	
Weight (lb) <sup>2</sup>	28.66 + (1.85 * n)	

<sup>&</sup>lt;sup>1</sup> n = number of plates

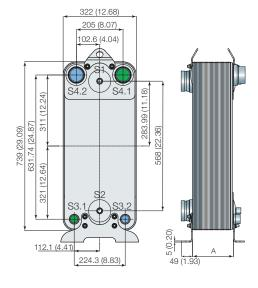
<sup>&</sup>lt;sup>2</sup> Excluding connections

Standard data	
Volume per channel, litres (gal)	(S1-S2): 0.47 (0.1242)
	(S3-S4): 0.5 (0.1321)
Max. particle size, mm (inch)	1.1 (0.043)
Max. flowrate <sup>1</sup> m <sup>3</sup> /h (gpm)	120 (528.3)
Flow direction	Diagonal
Min. number of plates	10
Max. number of plates	270

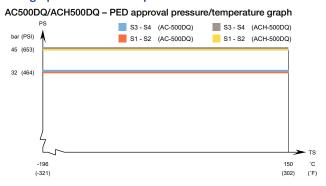
<sup>&</sup>lt;sup>1</sup> Water at 5 m/s (16.4 ft/s) (connection velocity)

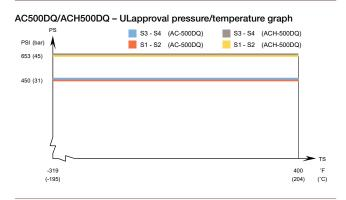
## **Dimensional drawing**

Measurements in mm (inches)



## Design pressure and temperature





Designed for full vacuum.

Alfa Laval plate heat exchangers are available with a wide range of pressure vessel approvals. Please contact your Alfa Laval representative for more information.

**NOTE:** Values above are to be used as an indication. For exact values, please use the drawing generated by the Alfa Laval configurator or contact your local Alfa Laval representative.

This document and its contents are subject to copyrights and other intellectual property rights owned by Alfa Laval Corporate AB. No part of this document may be copied, re-produced or transmitted in any form or by any means, or for any purpose, without Alfa Laval Corporate AB's prior express written permission. Information and services provided in this document are made as a benefit and service to the user, and no representations or warranties are made about the accuracy or suitability of this information and these services for any purpose. All rights are reserved.

CHE00012-5-EN-GB © Alfa Laval Corporate AB



inf@ D/CESEHSA.com.mx

