

# Alfa Laval AC16 / ACH16 / ACK16

# Brazed plate heat exchanger for air conditioning and refrigeration

# Introduction

Alfa Laval AC brazed plate heat exchangers provide efficient heat transfer with a small footprint. They are specifically designed to work in air conditioning and refrigeration applications as evaporators and condensers in chillers and heat pumps.

# **Applications**

- Evaporator
- Condenser
- · Cascade systems

# **Benefits**

- Compact
- Easy to install
- Self-cleaning
- Low level of service and maintenance is required
- All units are pressure and leak tested
- · Gasket free

# Design

The brazing material seals and holds the plates together at the contact points ensuring optimal heat transfer efficiency and pressure resistance. Using advanced design technologies and extensive verification guarantees the highest performance and longest possible service life.

Different pressure ratings are available for different needs.

Asymmetric channels provide optimal efficiency in the most compact design. This results in low refrigerant charge or lower pressure drop on the water or brine side, reducing the  $CO_2$  footprint.

Based on standard components and a modular concept, each unit is custom-built to meet the specific requirements of each individual installation.

Suitable with most HFC, HFO and natural refrigerants.



# **Examples of connections**



External thread





Internal thread

Soldering

# **Technical Data**

Standard materials	
Cover plates	Stainless steel
Connections	Stainless steel
Plates	Stainless steel
Brazing filler	Copper

# Dimensions and weight <sup>1</sup>

A measure (mm)	8.8 + (2.16 * n)
A measure (inches)	0.35 + (0.09 * n)
Weight (kg) <sup>2</sup>	0.267 + (0.04 * n)
Weight (lb) <sup>2</sup>	0.59 + (0.09 * n)

<sup>1</sup> n = number of plates

<sup>2</sup> Excluding connections

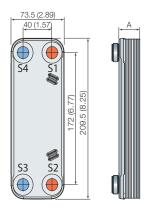
#### Standard data

Volume per channel, litres (gal)	A (S1–S2): 0.03004 (0.0079)
	A (S3–S4): 0.02425 (0.0064)
	H: 0.02716 (0.0072)
Max. particle size, mm (inch)	1.1 (0.043)
Max. flowrate <sup>1</sup> m <sup>3</sup> /h (gpm)	4.1 (18.1)
Flow direction	Parallel
Min. number of plates	4
Max. number of plates	60

<sup>1</sup> Water at 5 m/s (16.4 ft/s) (connection velocity)

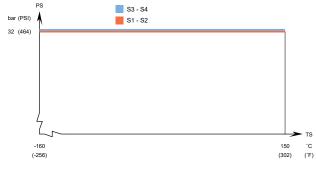
#### **Dimensional drawing**

# Measurements in mm (inches)




# Design pressure and temperature

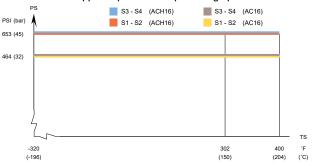
AC16 - PED approval pressure/temperature graph



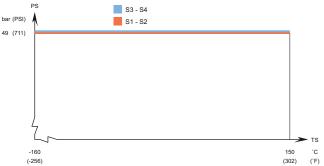
#### ACH16 – PED approval pressure/temperature graph



#### AC16/ACH16 - UL approval pressure/temperature graph



#### ACK16 - PED approval pressure/temperature graph



Designed for full vacuum.

Alfa Laval plate heat exchangers are available with a wide range of pressure vessel approvals. Please contact your Alfa Laval representative for more information.

**NOTE:** Values above are to be used as an indication. For exact values, please use the drawing generated by the Alfa Laval configurator or contact your local Alfa Laval representative.



# QDIL I COPAC

inf⊚ ►/CESEHSA.com.mx

