

Alfa Laval MA30

Gasketed plate heat exchanger for a wide range of applications

Introduction

Alfa Laval Industrial line is a wide product range that is used in virtually all types of industry.

Designed for high throughput, this model delivers excellent thermal performance. A large selection of plate and gasket types is available.

Applications

- · Biotech and Pharmaceutical
- Chemicals
- Energy and Utilities
- Food and Beverages
- Home and Personal care
- HVAC and Refrigeration
- Machinery and Manufacturing
- Marine and Transportation
- Mining, Minerals and Pigments
- Pulp and Paper
- Semiconductor and Electronics
- Steel
- Water and Waste treatment

Benefits

- High energy efficiency low operating cost
- Flexible configuration heat transfer area can be modified
- Easy to install compact design
- High serviceability easy to open for inspection and cleaning and easy to clean by CIP
- Access to Alfa Laval's global service network


Features

Every detail is carefully designed to ensure optimal performance, maximum uptime and easy maintenance. Selection of available features, depending on configuration some features may not be applicable:





- Five-point alignment
- Reinforced hanger
- Chocolate pattern distribution area
- Glued gasket
- Leak chamber
- Bearing boxes
- Fixed bolt head



- · Key hole bolt opening
- · Lifting lug
- Lining
- · Lock washer
- Pressure plate roller
- Tightening bolt cover

Alfa Laval 360° Service Portfolio

Our extensive service offering ensure top performance from your Alfa Laval equipment throughout its life cycle. The Alfa Laval 360 Service Portfolio include installation services, cleaning and repair as well as spare parts, technical documentation and trouble shooting. We also offer replacement, retrofit, monitoring and much more.

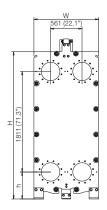
For information about our complete service offering and how to contact us - please visit www.alfalaval.com/service.

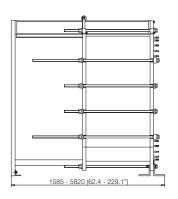
General remarks for technical information

- The global offering presented in this leaflet may not be available for all regions
- All combinations may not be configurable

Dimensional drawing

Measurements mm (inches)





Туре	Н	W	h
MA30-FM	2882 (113.5")	1170 (46.1")	485 (19.1")
MA30-FG	2918 (114.9")	1170 (46.1")	521 (20.5")
MA30-FD	2918 (114.9")	1170 (46.1")	521 (20.5")

Technical data

Plates	Type	Free channel, mm (inches)
MA30-M	Single plate	5.0 (0.20)
Materials		
Heat transfer plates		316/316L, 254
		C-276
		Ti
Field gaskets		NBR, EPDM
		NBR, EPDM, FKM
Flange connections		Carbon steel
		Metal lined: stainless steel, titanium
Frame and pressure plate		Carbon steel, epoxy painted

Other materials may be available on request

Operational data

Frame, PV-code	Max. design pressure (barg/psig)	Max. design temperature (°C/°F)
FM, ASME	6.9/100	180/356
FM, PED	10.0/145	160/320
FG, ASME	10.7/155	250/482
FG, PED	16.0/232	210/410
FD, ASME	21.5/312	250/482
FD, PED	25.0/362	180/356

Extended pressure and temperature rating may be available on request.

Flange connections

Connection standard	
ASME B16.5 Class 150 NPS 12	
ASME B16.5 Class 150 NPS 14	
EN 1092-1 DN300 PN10	
EN 1092-1 DN350 PN10	
ASME B16.5 Class 150 NPS 12	
ASME B16.5 Class 150 NPS 14	
ASME B16.5 Class150 NPS 12	
ASME B16.5 Class150 NPS 14	
EN 1092-1 DN300 PN16	
EN 1092-1 DN350 PN16	
ASME B16.5 Class 150 NPS 12	
ASME B16.5 Class 150 NPS 14	
ASME B16.5 Class 300 NPS 12	
ASME B16.5 Class 300 NPS 14	
EN 1092-1 DN300 PN25	
EN 1092-1 DN350 PN25	
ASME B16.5 Class 300 NPS 12	
ASME B16.5 Class 300 NPS 14	
	ASME B16.5 Class 150 NPS 12 ASME B16.5 Class 150 NPS 14 EN 1092-1 DN300 PN10 EN 1092-1 DN350 PN10 ASME B16.5 Class 150 NPS 12 ASME B16.5 Class 150 NPS 14 ASME B16.5 Class 150 NPS 14 EN 1092-1 DN300 PN16 EN 1092-1 DN300 PN16 EN 1092-1 DN350 PN16 ASME B16.5 Class 150 NPS 12 ASME B16.5 Class 150 NPS 12 ASME B16.5 Class 150 NPS 12 ASME B16.5 Class 300 NPS 14 EN 1092-1 DN300 PN25 EN 1092-1 DN300 PN25 EN 1092-1 DN350 PN25 ASME B16.5 Class 300 NPS 12

Standard EN1092-1 corresponds to GOST 12815-80 and GB/T 9115.

This document and its contents are subject to copyrights and other intellectual property rights owned by Alfa Laval Corporate AB. No part of this document may be copied, re-produced or transmitted in any form or by any means, or for any purpose, without Alfa Laval Corporate AB's prior express written permission. Information and services provided in this document are made as a benefit and service to the user, and no representations or warranties are made about the accuracy or suitability of this information and these services for any purpose. All rights are reserved.

CHE0134-2-EN-GB © Alfa Laval Corporate AB



inf@ D/CESEHSA.com.mx

